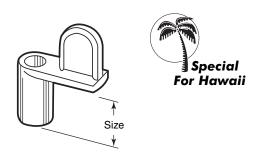
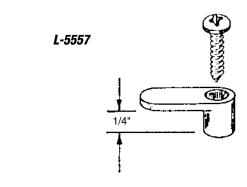
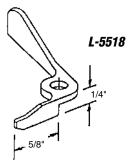
#### Finish (Part Number)

Size	Mill	Bronze	White
Flush *	L-5500	L-5583	L-5608
1/16" *	L-5501	L-5584	L-5609
1/8" *	L-5502	L-5585	L-5610
3/16" *	L-5549	L-5586	L-5611
1/4" *	L-5550	L-5587	L-5612
5/16" **	L-5503	L-5588	L-5613
3/8" **	L-5504	L-5589	L-5614
7/16" **	L-5505	L-5590	L-5615
1-3/16" **	L-5606	L-5607	L-5616

- \*No. 8 Phillips pan head sheet metal screws.
- \*\*No. 10-24 Phillips pan head machine screws.

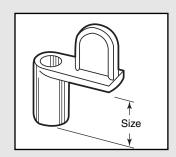






## **Diecast Clips**

Contents: 12 clips with installation screws.



**Description:** Painted and plated clips used to attach screen to window opening.

**NOTE:** Also available in bulk (1000/ctn.) **Almond** & **Adobe** available in bulk only.

# **Diecast Clips** (Special)

Contents: 12 clips with #8 x 1" Phillips pan head sheet metal screws.

#### Finish (Part Number)

Size	Mill	Bronze	White
5/16"	L-5665	L-5668	L-5674
3/8"	L-5666	L-5669	L-5675
7/16"	L-5667	L-5670	L-5676

**Description:** Painted and plated clips; supplied with 1" long sheet metal screws for Hawaii installations.

## **L-5557** (1/4")

## **Diecast Clips**

Contents: 12 clips with #8 x 3/4" Phillips pan head sheet metal screws.

**Description:** Flat top style clips used to attach screen to window opening.

#### L-5518

# **Diecast Clips**

**Contents:** 6 clips with #4 x 3/8" Phillips pan head sheet metal

**Description:** Lever style clip used to attach screen to window opening.

# **Plastic Clips**

Contents: 12 clips with installation screws.

#### **Color (Part Number)**

<u> </u>				
Size	Gray	Black	White	Bronze
1/16" *	L-5507	L-5718	L-5721	L-5724
1/8" *	L-5679	L-5719	L-5722	L-5725
3/16" *	L-5508	L-5720	L-5723	L-5726
5/16" **	L-5509	L-5570	L-5573	L-5727
3/8" **	L-5510	L-5571	L-5574	L-5728
7/16" **	L-5511	L-5572	L-5575	L-5729

**Description:** Clips in various colors used to attach screen to window opening.

\*No. 8 Phillips pan head sheet metal screws.

\*\*No. 10-24 Phillips pan head machine screws.

**L-5671** (5/16")

L-5672 (3/8")

**L-5673** (7/16")

## Plastic Clips (Gray)

Contents: 12 clips with #8 x 1" Phillips pan head sheet metal screws.

**Description:** Clips are supplied with 1" long screws for Hawaii installations.

**L-5517** (White) **L-5664** (Black)

# Flush Clips (Plastic)

**Contents:** 12 clips with #6 x 5/8" Phillips pan head sheet metal screws.

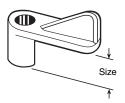
**Description:** Double wing flush clips used to attach screens and storm windows to window opening.

# Flush Clips (Plastic)

Contents: 12 clips with #8 x 3/4" Phillips pan head sheet metal screws.

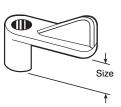
Color	Part Number
White	L-5506
Brown	L-5569
Black	L-5630
Gray	L-5680

**Description:** Clips are supplied with screws, used to attach screens and storm windows to window opening.





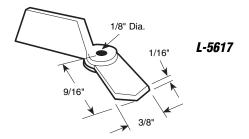
L-5671 L-5672 L-5673

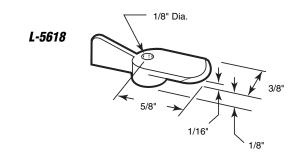




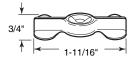
L-5517 L-5664

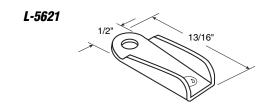






L-5548





L-5655



L-5656



#### L-5617

#### Turn Buttons (White plastic)

Contents: 12 turn buttons with #4 x 3/4" Phillips pan head sheet metal screws.

**Description:** Turn buttons used to attach screens and storm windows to window opening.

#### L-5618

#### Swivel Clips (White nylon)

**Contents:** 12 clips with #8 x3/4" Phillips pan head sheet metal screws.

**Description:** Swivel clips used to attach screens and storm windows to window opening.

#### L-5548

#### Flush Clips

Contents: 6 clips with #8 x 1/2 flat head sheet metal screws.

**Description:** Nickel plated steel, double wing clips used to attach screens and storm windows to window opening; also applied to narrow rails to hold adjacent screens in place.

#### L-5621

#### Wing Clips

**Contents:** 12 clips with #8 x 3/4" Phillips pan head sheet metal screws.

**Description: Stamped aluminum** clips used to attach screens and storm windows to window opening.

#### L-5655

#### **Metal Clips**

**Contents:** 12 clips with #8 x 3/4" Phillips pan head sheet metal screws.

**Description:** Stamped aluminum, double wing clips commonly applied to narrow rails on interior of double casement windows to hold adjacent screens in place.

#### L-5656

#### **Metal Clips**

**Contents:** 12 clips with #8 x 3/4" Phillips pan head sheet metal screws,

**Description: Stamped aluminum** clips used with **L-5655** on casement window applications and other similar flush mount applications..

**L-5706** (Black) **L-5707** (White)

# **Nylon Clips**

Contents: 4 clips with #6 x 5/8" round washer head machine screws.

**Description:** Clips used to attach screens to **Acorn** windows.

**L-5512** (5/16") **L-5513** (3/8") **L-5514** (7/16") **L-5515** (7/8") **L-5516** (1-3/16")

# Casement Clips (Aluminum)

Contents: 12 clips with #10-24 Phillips pan head machine screws.

Description: Casement clips used to secure window screens and storm windows to window or storm door openings.

#### L-5519

# Retainer Clips (Spring steel)

Contents: 6 clips.

Description: Retainer clips hold 3/8" screen frame into

aluminum window channel; bright finish.

#### L-5520

#### **Retainer Clips** (Spring steel)

Contents: 6 clips.

Description: Retainer clips hold 7/16" screen frame to

aluminum window channel; bright finish.

#### L-5521

## **Retainer Clips** (Vinyl)

Contents: 6 clips.

Description: Black vinyl clips are used to hold 3/8" and 7/16"

screen frame into aluminum window channel.

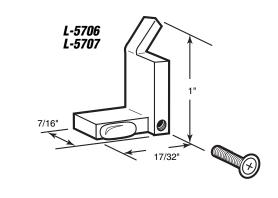
#### L-5603

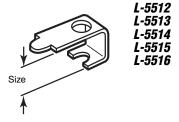
## **Retainer Clips** (Vinyl)

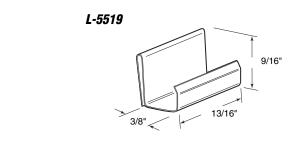
Contents: 6 clips

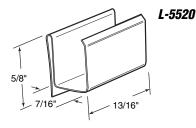
Description: Black vinyl clips are used to hold 3/8" screen frame into aluminum window channel; fits on Tom Ray

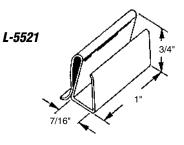
windows.

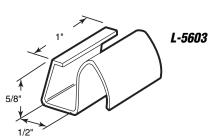


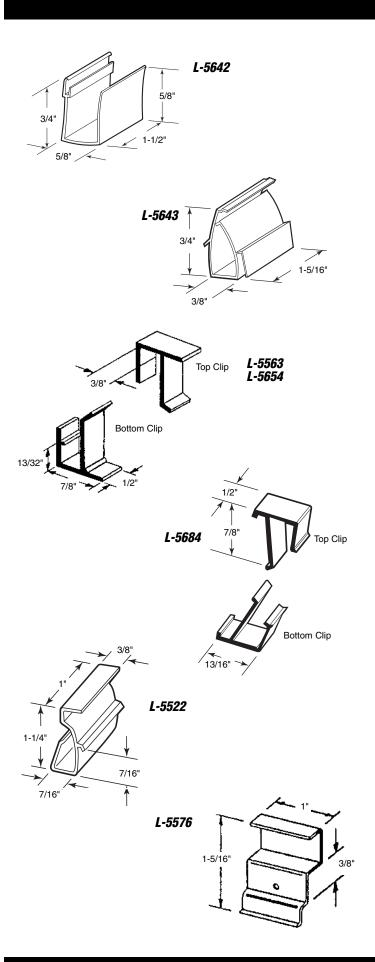












#### L-5642

# **Retainer Clips** (Vinyl)

Contents: 6 clips.

**Description:** Black vinyl clips are used to hold screen frame into aluminum window channel; fits on "Old Style" *Better Bilt* windows.

#### L-5643

#### **Retainer Clips** (Vinyl)

Contents: 6 clips.

**Description:** Black vinyl clips are used to hold screen frame into aluminum window channel; fits on "New Style" *Better Bilt* windows.

**L-5563** (2 sets/card) **L-5654** (4 sets/card)

## **Retainer Clips** (Vinyl)

**Contents:** 1 set = 1 top clip and 1 bottom clip.

**Description:** Black vinyl clips hold screen frame into sliding window frame channel; fits on *H&D Industries* for 7/16" frame. Very popular in the Northwest.

#### L-5684

## **Retainer Clips** (Vinyl)

Contents: 4 top and 4 bottom clips.

**Description:** Black vinyl clips hold screen frame into sliding window frame channel; for 3/8" frame.

#### L-5522

## Lift and Retainer Clips (Vinyl)

Contents: 6 clips

**Description: Black vinyl** clips used to hold **3/8" screen frame** into aluminum window channel; lift tab assists in screen removal.

#### L-5576

# Lift and Retainer Clips (Aluminum)

**Contents:** 6 clips with installation screws.

**Description: Stamped aluminum** clip used as a lift handle and screen frame retainer on sliding aluminum windows.

#### L-5523

Lift Tabs (Plastic)

Contents: 6 tabs.

Description: Black vinyl lift tabs used to aid in removal of 7/16"

window screen from window frame.

## L-5524

Lift Tabs (Metal)

Contents: 6 tabs.

**Description:** Stamped aluminum lift tab is installed in spline channel to aid in removal of window screen from window frame.

**L-5525** (White) **L-5566** (Black)

**L-5677** (Gray)

Lift Tabs (Plastic)

Contents: 6 tabs.

Description: Plastic lift tab is installed in spline channel to aid in

removal of window screen from window frame.

#### L-5685

Lift Tabs (Plastic)

Contents: 6 tabs.

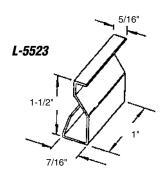
**Description:** Deluxe black plastic lift tab is installed in spline channel to aid in removal of window screen from window frame.

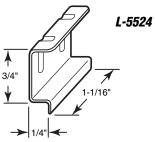
**L-5686** (Gray) **L-5687** (Black)

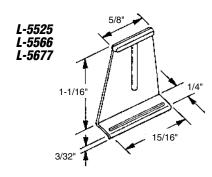
Lift Tabs (Vinyl)

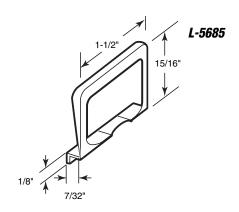
Contents: 6 tabs.

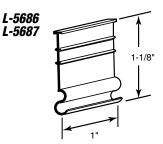
**Description:** Vinyl lift tab may be installed in most sizes of spline channel to aid in removal of window screen from window frame.











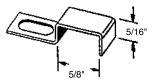
Contents: 12 clips; 12 - #10 x 3/8" Phillips pan head sheet metal screws.

Part #	Frame Application		
L-5578	3/8" x 5/8" flanged frame		
L-5579	5/16" x 3/4" frame		
L-5580	3/8" x 3/4" frame		
L-5581	7/16" x 11/16" frame		
L-5582*	For "Miami" Windows		
L-5596	1/4" x 3/4" frame		
L-5597	For flanged frame		
L-5598	For "Keller" windows - old style		
L-5599	For "Keller" windows - new style		
L-5600	"Z" clips with 1/8" offset		
L-5602	1/4" x 11/16" frame		
L-5622	3/8" x 13/16" flanged frame		
L-5678	For recessed frame		
L-5682	3/8" x 5/8" frame		

**Description: Stamped aluminum** clips for attaching window screens to **awning** and other types of windows.

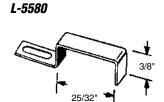


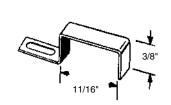
L-5578	L-5579		
_	1		

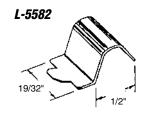


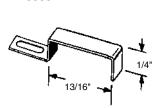


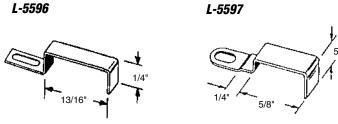
L-5581

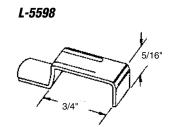


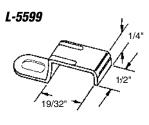




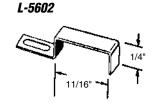


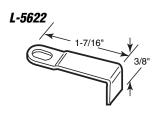


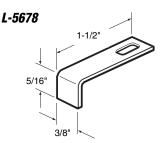


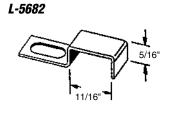












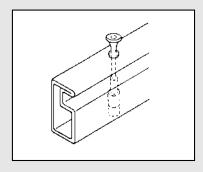
<sup>\*</sup>Installation screws are not required for this item.

# **Plunger Latches**

Contents: 6 latch assemblies.

Part #	Plunger	Cap	Screen Frame
L-5539	Nylon	Nylon	1/4" or 5/16" x 3/4"
L-5540	Nylon	Nylon	3/8" or 7/16" x 3/4"
L-5541	Diecast	Nylon	3/8" or 7/16" x 3/4"
L-5542	Diecast	Nylon	7/16" x 1"
L-5555	Aluminum	Aluminum	5/8"
L-5631	Aluminum	Aluminum	7/16 x 3/4"
L-5632	Aluminum	Aluminum	7/16" x 1"

**Description:** Spring loaded plunger latches hold aluminum frame screens into window frames.



**Note:** For new installations, see **part no. L-5628** on **page L-12**. This **step drill** may be used for drilling screen frame for all plunger latches except **part no. L-5539**.

**L-5536** (For 5/8" frame) - 3/32" **L-5537** (For 3/4" frame) - 1/8" **L-5538** (For 1" frame) - 1/8"

# **Lock Pins**

Contents: 6 pins.

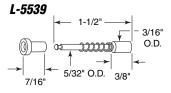
**Description: Plated steel** pin used to secure window screens to sliding aluminum windows.

**L-5545** (1-1/2" long) **L-5559** (1-13/32" long)

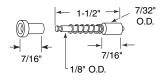
# **Slide Locks**

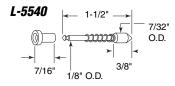
Contents: 6 locks.

**Description: Stamped aluminum** locks used to attach window screens to aluminum window channels.

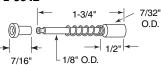


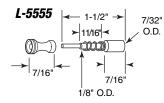
#### L-5541

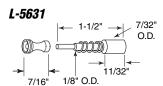




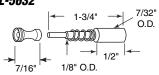
## L-5542

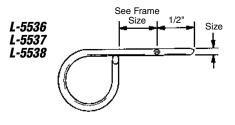


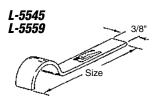


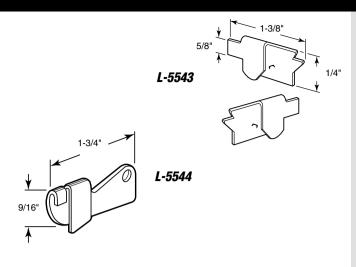


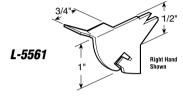
# L-5632

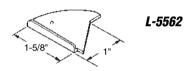


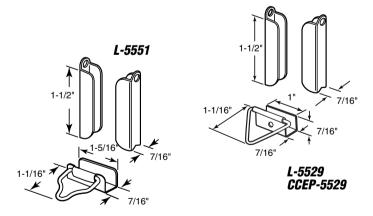


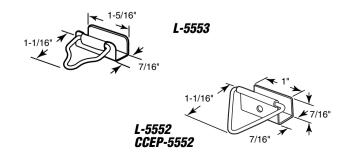












# **2** (Span on)

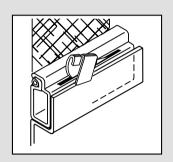
**L-5543** (Snap-on) **L-5544** (Rivet-on) **L-5561** (Swivel)

**L-5562** (Swivel)

#### **Knife Latches**

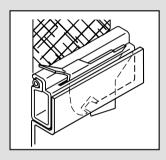
Contents: 3 left hand & 3 right hand latches.

**Description:** Stamped aluminum latches used to secure window screens to sliding aluminum window frames.



**Clasp Latching** 





**L-5529** (Mill finish)\* **L-5551** (Painted gray)

# **Hangers and Latches**

Contents: 4 top hangers; 2 bottom latches; 2 ball head screws.

**Description:** Stamped aluminum hardware used to install 7/16" thick window screens to wood framed windows; the contents will accommodate installation of (2) window screens.

\*Bulk: CCEP-5529 (2 sets/bag) 50 bags/box.

**L-5552** (Mill finish)\* **L-5553** (Painted gray)

#### **Bottom Latches**

Contents: 4 latches; 4 ball head screws.

**Description: Stamped aluminum** latches slip-on to bottom of **7/16" thick frame**; used to hold bottom of window screen to wood window sill.

\*Bulk: CCEP-5552 (4/bag) 100 bags/box.

#### L-5554

# **Spline Latch**

Contents: 4 latches; 4 ball head screws.

**Description:** Stamped aluminum latch is installed into spline channel of window screen; used to hold bottom of screen to wood-framed window sill.

**L-5560** (Aluminum) **L-5683** (White)

# **Top Hangers**

Contents: 6 hangers; 6 nails.

**Description:** Stamped mill finish and white painted aluminum hangers nail into top corners of wood window frame; used to hold **7/16"** thick screen frame to window frame and allow for easy removal.

#### L-5567

#### **Nail Set Tool**

Contents: 1 tool.

**Description:** Plated steel tool used to install nails into wood framed windows using L-5529, L-5551, L-5560 hangers.

PL-14705 (100/tub) PL-14706 (1000/tub)

#### **Ball Head Screws**

Contents: Bulk screws in plastic tub.

**Description:** Plated steel screws are used with bottom latches L-5552, L-5553 & L-5554 to hold window screen to wood window sill; no. 8 x 1" ball head screw.

#### PL-14732

# **Self-Tapping Screws**

Contents: 100 bulk screws in plastic tub.

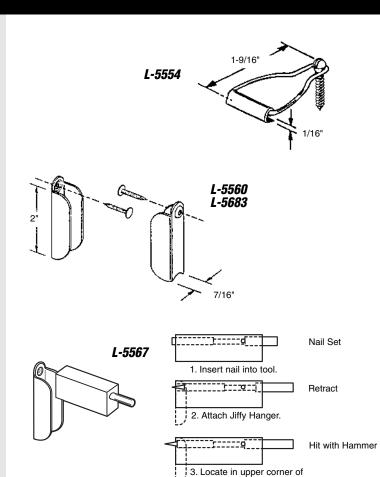
**Description:** 10-24 x 3/4" Phillips pan head self-tapping machine screw; used to attach screen clips onto steel window frames.

**L-5623** (523) **L-5624** (524) **L-5625** (525) **L-5626** (1029)

#### **Retainer Clips**

Contents: 4 clips.

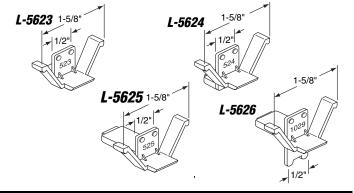
**Description: Clear plastic** clips; used exclusively **in Western Canada** to hold window screens to sliding window frames; use number molded into plastic part for exact replacement.

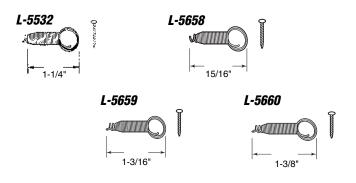


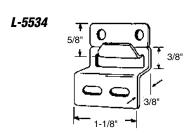


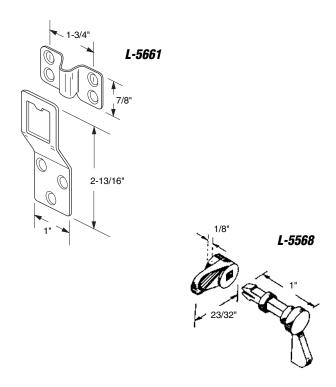


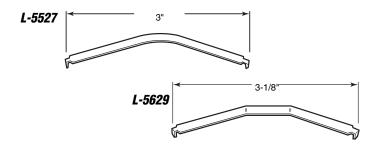
window jamb and set nail.











**L-5532** (Plated steel) **L-5658** (Stainless steel)

**L-5659** (Stainless steel)

**L-5660** (Stainless steel)

# **Spring Latches**

Contents: 6 springs; 6 nails.

**Description:** Spring steel latches are used to hold bottom of window screen to wood framed window sill. **Aluminum** nail is driven part-way into sill and spring loop is pulled over nail.

#### L-5534

## **Top Hangers**

Contents: 4 hooks; 4 keepers; 4 sets of installation screws.

**Description:** Stamped aluminum hardware; used on wood framed windows; top mounted; hooks mount to window frame and keepers mount to screen frame.

#### L-5661

## **Top Hangers**

Contents: 2 hooks; 2 keepers; 2 sets of installation screws.

**Description:** Plated steel hardware; used on wood framed windows; top mounted; hooks mount to window frame and keepers mount to screen frame.

#### L-5568

# **Retainer Clip Assemblies**

Contents: 6 clips; 6 lock pins.

**Description: Plastic** assembly fits on *Arcadia 770* and *780 Series* windows; holds screen frame to window frame.

**L-5527** (Round top) **L-5629** (Flat top)

# **Tension Springs**

Contents: 6 springs.

**Description:** Heat-treated steel tension springs hold window screens into sliding aluminum window screen channels. Requires two (2) 3/16" holes drilled 3-3/16" apart.

**L-5577** (1/4" wide) **L-5605** (3/16" wide)

# **Tension Springs**

Contents: 6 springs.

**Description:** Heat-treated steel tension springs hold window screens into sliding aluminum window screen channels. Slips into corner of 3/8" or 7/16" frame. No tools required.

L-5528

**L-5620** (Heavy Duty)

# **Tension Springs**

Contents: 12 springs.

Description: Plated steel spring wire; designed to hold window screens into sliding aluminum window screen channels.

#### L-5535

# **Hook & Eye**

Contents: 2 hooks; 2 eyes.

Description: Plated steel hook and eye; used as a bottom latch on traditional wood frame window screens.

#### L-5604

# Clips

Contents: 4 clips.

**Description: Stamped aluminum** clips used for mounting window screens and storm panels to window frames.

#### L-5628

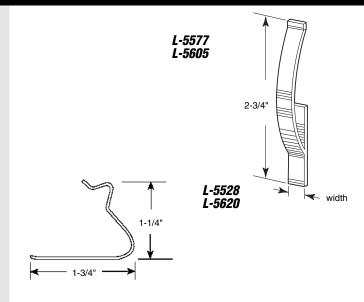
## **Step Drill**

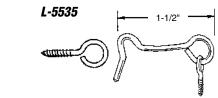
Contents: 1 drill.

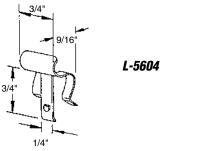
Description: Specially designed step drill is used to install a variety of plunger latches (see page L-8).

You may also wish to stock these related parts: L-5539, L-5540,

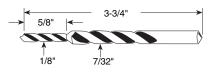
L-5541, L-5542, L-5555, L-5627.





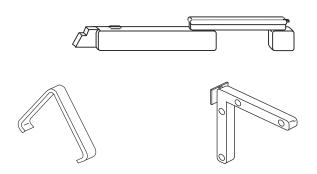


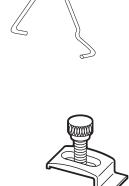




# Also Available:



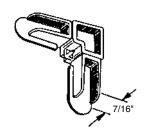


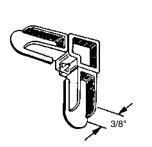


Call customer service for our complete

"Make-to-Fit" Screen Components and Accessories Catalog (ZZ-75).

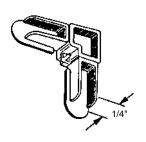
PL-7724 PL-7725 PL-7726





PL-7721 PL-7722 PL-7723 PL-7873

PL-7727 PL-7728 PL-7729 PL-7871



PL-7718 PL-7719 PL-7720 PL-7724 (Gray) PL-7725 (Bronze) PL-7726 (White)

# 7/16" x 3/4" Screen Frame Corners (Plastic)

Contents: 4 corners.

**Description:** Plastic corners used with appropriate screen frame to form a finished window screen. These corners allow frame to be square cut for easy construction by homeowner.

PL-7721 (Gray) PL-7722 (Bronze) PL-7723 (White) PL-7873 (Almond)

# 3/8" x 3/4" Screen Frame Corners (Plastic)

Contents: 4 corners.

**Description: Plastic** corners used with appropriate screen frame to form a finished window screen. These corners allow frame to be square cut for easy construction by homeowner.

PL-7727 (Gray) PL-7728 (Bronze) PL-7729 (White) PL-7871 (Almond)

## 5/16" x 3/4" Screen Frame Corners (Plastic)

Contents: 4 corners.

**Description:** Plastic corners used with appropriate screen frame to form a finished window screen. These corners allow frame to be square cut for easy construction by homeowner.

PL-7718 (Gray) PL-7719 (Bronze) PL-7720 (White)

## 1/4" x 3/4" Screen Frame Corners (Plastic)

Contents: 4 corners.

**Description: Plastic** corners used with appropriate screen frame to form a finished window screen. These corners allow frame to be square cut for easy construction by homeowner.

#### P-7501

# **Rolling Tool**

Contents: 1 tool.

**Description:** Combination tool with plastic handle; steel convex and concave rollers; used to install aluminum screen wire and vinyl spline into window screen frame.

P-7503 (Carded) CCBP-7503 (Bulk - 40 per box)

# **Rolling Tool**

Contents: 1 tool.

**Description:** Combination tool with plastic handle; nylon convex and concave rollers; used to install fiberglass screen fabric and vinyl spline into window screen frame.

**P-7505** (Carded) **CCBP-7505** (Bulk - 50 per box)

# **Rolling Tool**

Contents: 1 tool.

**Description: Combination** tool with **wood** handle; **steel** convex and concave rollers; used to install most screening materials and vinyl spline into window screen frame.

#### P-7506

# **Rolling Tool**

Contents: 1 tool.

**Description: Combination** tool with **diecast zinc** handle; **steel** convex and concave rollers; used to install most screening materials and vinyl spline into window screen frame.

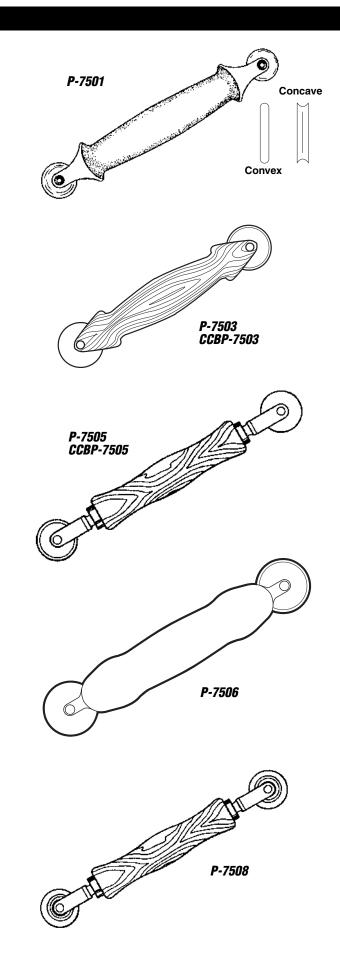
#### P-7508

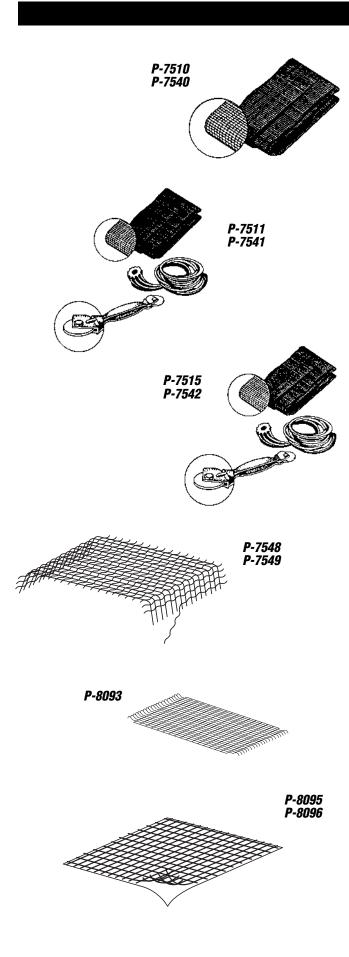
## **Rolling Tool**

Contents: 1 tool.

**Description: Combination** tool with **wood** handle; **steel ball bearing** convex and concave rollers; used to install most screening materials and vinyl spline into window screen frame.

Many styles of professional rolling tools are available. Call our customer service specialists or order our "Expert's Back Room" catalog.





**P-7510** (36" x 84") **P-7540** (48" X 84")

# **Fiberglass Screen**

Contents: 1 piece of screen fabric.

**Description:** Charcoal fiberglass used for re-screening projects; may be sufficient quantity to re-screen (2) windows or (1) door.

**P-7511** (36" x 84") **P-7541** (48" X 84")

# Fiberglass Screen Kit (Western U.S.)

Contents: 1 piece of screen fabric; 30' of .180 black vinyl spline; rolling tool.

**Description:** Charcoal fiberglass and vinyl spline used for re-screening projects; plastic handled combination rolling tool with nylon convex and concave rollers, maybe sufficient quantity to re-screen (2) windows or (1) door.

**P-7515** (36" x 84") **P-7542** (48" X 84")

# Fiberglass Screen Kit (Eastern U.S.)

Contents: 1 piece of screen fabric; 30' of .155 black vinyl spline; rolling tool.

**Description:** Charcoal fiberglass and vinyl spline used for re-screening projects; plastic handled combination rolling tool with nylon convex and concave rollers, maybe sufficient quantity to re-screen (2) windows or (1) door.

**P-7548** (Aluminum finish - bagged) **P-7549** (Charcoal finish - carded) **P-8098** (Aluminum finish - carded)

# **Screen Repair Patches** (3" x 3")

Contents: 5 aluminum screen patches.

**Description:** Repair patches cover holes in existing aluminum screened windows or doors; **no tools required**.

P-8093 (Aluminum finish)

# **Screen Repair Patches** (1-1/2" x 1-3/4")

Contents: 7 aluminum screen patches.

**Description:** Repair patches cover holes in existing aluminum screened windows or doors; **no tools required**.

P-8095 (Gray) P-8096 (Charcoal)

# Screen Repair Patches (3" x 3")

Contents: 5 fiberglass screen patches.

**Description:** Adhesive backed fiberglass patches used to repair holes and tears in window screens or screen doors; **no tools** required.

# **Screen Retainer Spline**

Contents: 25 feet per display bag.

Part N Black	umber Gray	Decimal Size	Fractional Size
P-7516	P-7630	.120	1/8"
P-7517	P-7631	.130	-
P-7518	P-7632	.135	-
P-7519	P-7633	.140	9/64"
P-7533	P-7634	.150	-
P-7520	P-7635	.155	-
P-7521	P-7636	.165	11/64"
P-7522	P-7637	.170	-
P-7523	P-7638	.175	-
P-7524	P-7639	.180	-
P-7940	P-7941	.185	3/16"
P-7525	P-7640	.190	-
P-7950	P-7951	.195	-
P-7526	P-7641	.200	13/64"
P-7527	P-7642	.210	7/32"
P-7960	P-7961	.215	-
P-7528	P-7643	.220	-
P-7970	P-7971	.225	-
P-7529	P-7644	.230	15/64"
P-7980	P-7981	.235	-
P-7530	P-7645	.250	1/4"
P-7531	P-7646	.260	-
P-7532	P-7647	.270	17/64"

**Description:** Top quality **vinyl**; round; hollow core and serrated; used to hold screen material to window and screen door frames. **Also available in 100 ft**, **250 ft**, **500 ft**, **and 15 lbs. bulk reels**.

# **Glazing Channel**


Contents: 20 feet per bag.

Channel Size "A" "B"		Glass Thickness	Part Number	
	1/4"	1/4"	Single	P-7616
	17/64"	1/4"	Single	P-7617
	1/4"	1/4"	Double	P-7618
"B"	17/64"	1/4"	Double	P-7619

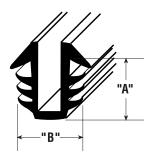
**Description: Black vinyl** glazing channel; universal size to fit many window frame glass channels. Determine glass channel dimensions and thickness of glass to select proper glazing channel. **Also available in many other sizes as well as lengths of 100 ft, 200 ft and bulk reels**.

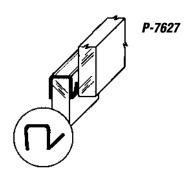


#### **Actual Sizes**

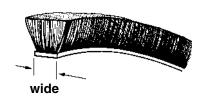


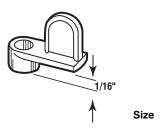
P-7616 P-7617 P-7618 P-7619



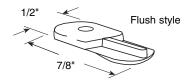


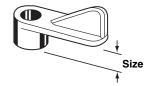
T-8658 T-8659





NOTE: Also available in bulk (1000/ctn.) Almond & Adobe available in bulk only.





#### P-7627

# **Louver Strip**

Contents: 20 feet per bag.

**Description: Clear vinyl** strip; slips over 3/16" louver glass to reduce air and dust infiltration.

**T-8658** (3/16" wide) **T-8659** (1/4" wide)

# **Pile Weatherstrip**

Contents: 18 feet per bag.

Description: Brush weatherstrip with stiff backer; used by many window manufacturers to seal out air and dust. Also available in

bulk lengths.

# Screen Clips (Diecast)

Contents: 12 clips with installation screws.

#### **Finish (Part Number)**

Size	Mill	Black	White	Bronze
Flush *	PL-7730	PL-7877	PL-7878	PL-7879
1/16" *	PL-7731	PL-7880	PL-7881	PL-7882
1/8" *	PL-7732	PL-7883	PL-7884	PL-7885
3/16" *	PL-7733	PL-7886	PL-7887	PL-7888
1/4" *	PL-7734	PL-7889	PL-7890	PL-7891
5/16" **	PL-7735	PL-7842	PL-7893	PL-7894
3/8" **	PL-7736	PL-7843	PL-7896	PL-7897
7/16" **	PL-7737	PL-7844	PL-7899	PL-7900
1-3/16" **	PL-7901	PL-7902	PL-7903	PL-7904

- \* No. 8 Phillips Pan Head Sheet Metal Screws.
- \*\* No. 10-24 Phillips Pan Head Machine Screws.

Description: Painted and plated clips used to attach screen to window opening.

# Screen Clips (Plastic)

Contents: 12 clips with installation screws.

#### Finish (Part Number)

Size	Gray	Black	White	Bronze
Flush *	PL-7905	PL-7906	PL-7738	PL-7907
1/16" *	PL-7739	PL-7908	PL-7909	PL-7910
3/16" *	PL-7740	PL-7911	PL-7912	PL-7913
1/4" *	PL-7914	PL-7788	PL-7790	PL-7915
5/16" **	PL-7741	PL-7770	PL-7773	PL-7916
3/8" **	PL-7742	PL-7771	PL-7774	PL-7917
7/16" **	PL-7743	PL-7772	PL-7775	PL-7918

- \* No. 8 Phillips Pan Head Sheet Metal Screws.
- \*\* No. 10-24 Phillips Pan Head Machine Screws.

Description: Plastic screen clips in various colors used to attach screen to window opening.

# **PL-7749** (White)

# Flush Clips (Plastic)

Contents: 12 clips with no. 6 x 5/8" Phillips pan head sheet metal screws.

**Description:** Double wing flush clips used to attach screens and storm windows to window opening.

# **PL-7919** (White)

# Flush Clips (Nylon)

**Contents:** 8 clips with no.  $8 \times 3/4$ " Phillips pan head sheet metal screws.

**Description:** Used to attach screens and storm windows to window opening.

# **PL-7920** (White)

# Turn Buttons (Nylon)

Contents: 12 turn buttons with no. 4 x 3/4" Phillips pan head sheet metal screws.

**Description:** Turn buttons used to attach screens and storm windows to window opening.

## PL-7967

# Flush Clips

**Contents:** 6 clips with no. 8 x 1/2<sup>"</sup> Phillips pan head sheet metal screws.

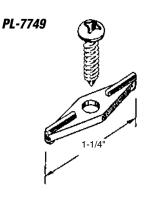
**Description:** Stamped aluminum, double wing clips used to attach screens and storm windows to window opening; also applied to narrow rails to hold adjacent screens in place.

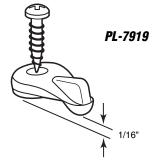
#### PL-8009

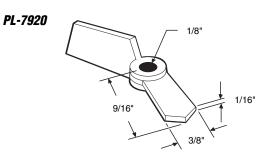
## Wing Clips

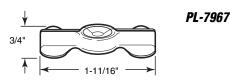
**Contents:** 12 clips with no.  $8 \times 3/4$ " Phillips pan head sheet metal screws.

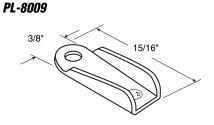
**Description: Stamped aluminum** clips used to attach screens and storm windows to window opening.





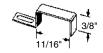






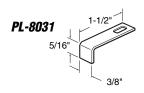


## PL-8028

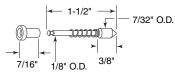


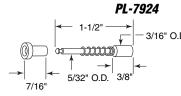




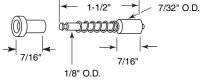


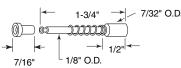
#### PL-7777





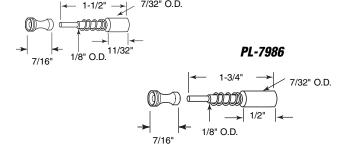
#### PL-7925





PL-7926

#### PL-7985



# **Stretcher Clips**

**Contents:** 12 clips; 12 -  $\#10 \times 3/8$ " Phillips pan head sheet metal screws.

Part #	Frame Application
PL-7970	3/8" x 5/8" flanged frame
PL-7971	5/16" x 3/4" frame
PL-7972	3/8" x 3/4" frame
PL-8028	7/16" x 11/16" frame
PL-8029	For flanged frame
PL-8030	For "Keller" windows - new style
PL-8031	recessed frame

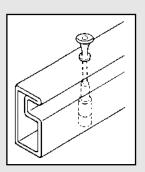
**Description:** Stamped aluminum clips for attaching window screens to awning and other types of windows.

# **Plunger Latches**

Contents: 6 latch assemblies.

Part #	Plunger	Cap	Screen Frame
PL-7777	Nylon	Nylon	3/8" or 7/16" x 3/4"
PL-7924	Nylon	Nylon	1/4" or 5/16" x 3/4"
PL-7925	Diecast	Nylon	3/8" or 7/16" x 3/4"
PL-7926	Diecast	Nylon	7/16" x 1"
PL-7985	Aluminum	Aluminum	3/8" or 7/16" x 3/4"
PL-7986	Aluminum	Aluminum	7/16" x 1"

**Description: Spring loaded** plunger latches hold aluminum frame screens into window frames.



# Make - To - Fit

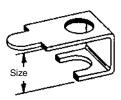
PL-7744 (5/16") PL-7745 (3/8") PL-7746 (7/16") PL-7747 (7/8") PL-7748 (1-3/16")

# Casement Clips (Aluminum)

**Contents:** 12 clips with no. 10-24 phillips pan head machine screws.

**Description:** Stamped aluminum casement clips used to secure window screens and storm windows to window or storm door openings.

PL-7744 PL-7745 PL-7746 PL-7747 PL-7748

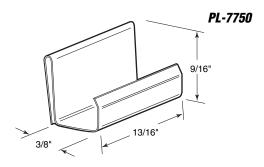


## PL-7750

# Retainer Clips (Spring steel)

Contents: 6 clips.

**Description:** Retainer clips hold **3/8" screen frame** to aluminum window channel; **bright finish**.

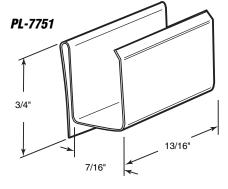


# PL-7751

## Retainer Clips (Spring steel)

Contents: 6 clips.

**Description:** Retainer clips hold 7/16" screen frame to aluminum window channel; bright finish.

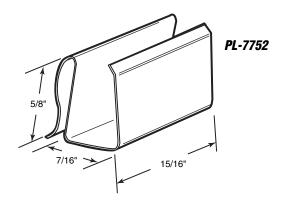


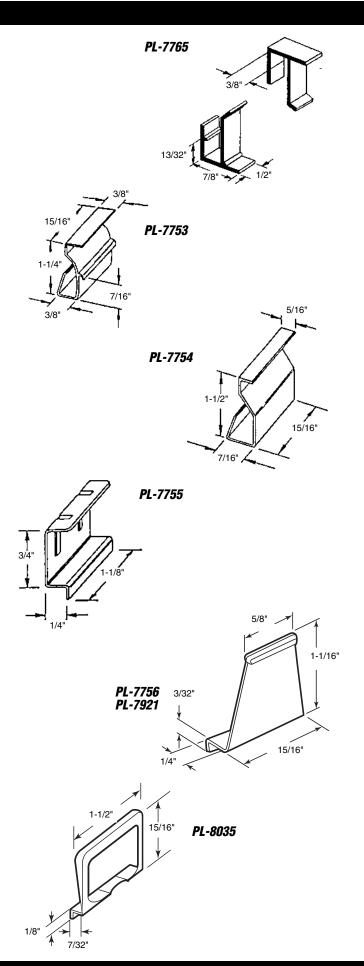


# **Retainer Clips** (Vinyl)

Contents: 6 clips.

**Description:** Black vinyl clips are used to hold 3/8" and 7/16" screen frame into aluminum window channel.





**PL-7765** (4 sets / card)

**Retainer Clips** (Vinyl)

Contents: Sets of top and bottom clips.

**Description:** Black vinyl clips hold screen frame into sliding window frame channel; used by H&D Industries for 7/16" frame.

Note: very popular in the Northwest.

#### PL-7753

# Lift & Retainer Clips (Vinyl)

Contents: 6 clips.

**Description:** Black vinyl clips used to hold 3/8" screen frame into aluminum window channel; lift tab assists in screen removal.

#### PL-7754

Lift Tabs (Vinyl)

Contents: 6 clips.

Description: Black vinyl lift tab used to aid in removal of 7/16"

window screen from window frame.

#### PL-7755

Lift Tabs (Metal)

Contents: 6 clips.

**Description: Stamped aluminum** lift tab is installed in spline channel to aid in removal of window screen from window frame.

PL-7756 (White) PL-7921 (Black)

**Lift Tabs** (Plastic)

Contents: 6 clips.

Description: Plastic lift tab is installed in spline channel to aid in

removal of window screen from window frame.

**PL-8035** (Black)

Lift Tabs (Plastic)

Contents: 6 clips.

**Description:** Plastic lift tab may be installed in most sizes of spline channel to aid in removal of window screen from window

# Make - To - Fit

**PL-7766** (For 3/4" frame) **PL-7927** (For 1" frame)

#### **Lock Pins**

Contents: 6 pins.

**Description:** Plated steel pin used to secure window screens to sliding aluminum windows.

PL-7987 (For 3/4" frame)

#### Slide Locks

Contents: 6 locks.

**Description: Stamped aluminum** locks used to attach window screens to aluminum window channel.

PL-7760 (Mill finish) PL-7846 (Bronze finish) PL-7847 (White finish) PL-7849 (Gray finish)

# **Hanger and Latches**

Contents: 4 top hangers; 2 bottom latches; 2 ball head screws.

**Description: Stamped aluminum** hardware used to install **7/16" thick window screens** to wood framed windows.

See Nail Set Tool P-7921 on page PL-17.

PL-7761 (Mill finish) PL-7845 (White finish)

#### **Top Hangers**

Contents: 6 hangers; 6 nails.

**Description: Stamped aluminum** hangers nail into top corners of wood window frame; used to **hold 7/16" thick frame** to window frame

See Nail Set Tool P-7921 on page PL-17.

PL-7762 (Mill finish)

#### **Bottom Latches**

Contents: 4 latches; 4 ball head screws.

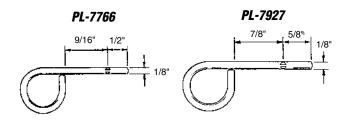
**Description:** Stamped aluminum latches slip-on to bottom of **7/16"** thick frame; used to hold bottom of window screen to wood window sill.

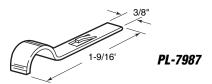
PL-7768 (Mill finish)

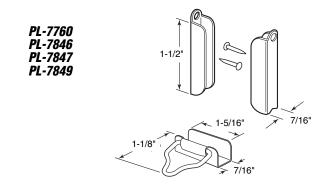
#### **Bottom Latches**

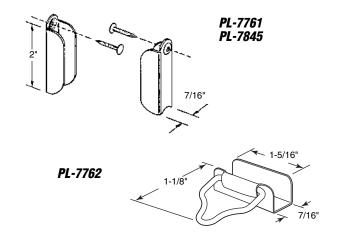
Contents: 4 latches; 4 ball head screws.

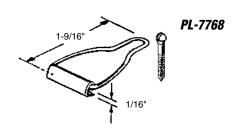
**Description:** Stamped aluminum latch is installed into spline channel of window screen; used to hold bottom of screen to wood framed window sill.

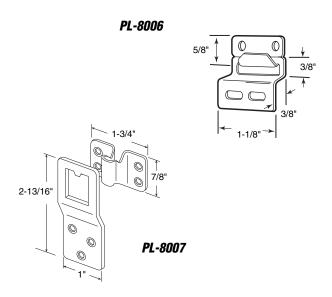




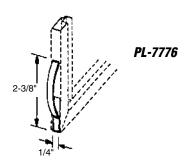


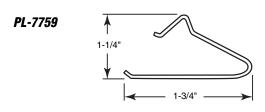














PL-7922

#### PL-8006

# **Top Hangers**

Contents: 4 hooks; 4 keepers; 4 sets of installation screws.

**Description: Stamped aluminum** hardware; used on wood framed windows; top mounted; hooks mount to window frame and keepers mount to screen frame.

## PL-8007

# **Top Hangers**

Contents: 2 hooks; 2 keepers; 2 sets of installation screws.

**Description:** Plated steel hardware; used on wood framed windows; top mounted; hooks mount to window frame and keepers mount to screen frame.

#### PL-7758

# **Tension Springs**

Contents: 6 springs.

**Description:** Heat treated steel springs hold window screen into sliding aluminum window channels. Requires (2) 3/16" holes drilled 3-3/16" apart.

#### PL-7776

## **Tension Springs**

Contents: 6 springs.

**Description:** Heat treated steel tension springs hold window screens into sliding aluminum window screen channels. Slips into corner of 5/16", 3/8" and 7/16" frame. No tools required.

#### PL-7759

## **Tension Springs**

Contents: 12 springs.

**Description:** Plated steel spring wire; designed to hold window screens into sliding aluminum window screen channels.

#### PL-7922

## **Tension Springs**

Contents: 6 springs.

**Description:** Heat treated steel tension springs hold window screens into sliding aluminum window screen channel. Spring threads into a 1/8" hole.

# Make - To - Fit

## PL-7968

# **Storm Panel Clips**

Contents: 4 clips.

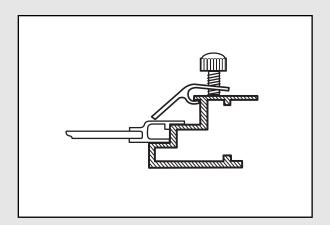
**Description:** Heat treated steel designed for holding storm windows or window screen panels in place; snap open or closed.

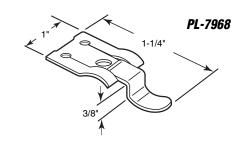


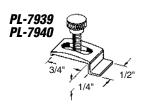
Contents: 8 clips with installation screws.

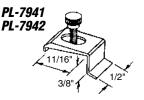
Mill	White	
PL-7939	PL-7940	
PL-7941	PL-7942	
PL-7947	PL-7948	
PL-7949	PL-7950	
PL-7951	PL-7952	
PL-7953	PL-7954	
PL-7955	PL-7956	
PL-7957	PL-7958	
PL-7959	PL-7960	
PL-7961	-	
PL-7962	-	
PL-7963	-	

**Description: Extruded aluminum** clips attach storm windows or screen panels to storm door frame with thumbscrew.

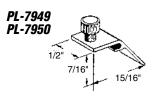




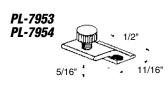


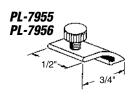


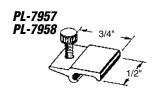


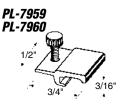


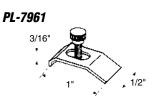


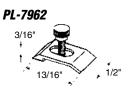


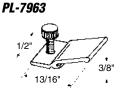


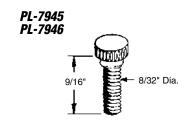






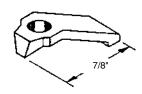


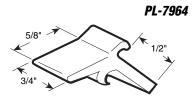




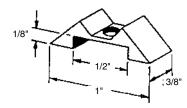
PL-7943 PL-7944 5/16" 8/32" Dia.

PL-7965





#### PL-7966



PL-7945 (Mill finish) PL-7946 (White finish)

# **Storm Panel Thumbscrews**

Contents: (8) no. 8-32 x 9/16" thumbscrews.

**Description: Aluminum thumbscrews** used with storm door panel clips.

**PL-7943** (Mill finish) **PL-7944** (Nylon)

## **Storm Panel Thumbscrews**

**Contents:** (8) no. 8-32 x 5/16" thumbscrews.

**Description:** Thumbscrews used with storm panel clips.

#### PL-7965

# **Storm Panel Clips**

Contents: 8 clips.

**Description:** Aluminum turn button; used to attach storm window panels to storm doors.

**PL-7964** (Nylon)

Call for Availability

## **Storm Panel Clips**

Contents: 8 clips.

**Description: Self locking** storm window panel clips.

#### PL-7966

# **Storm Panel Turn Buttons**

Contents: 8 turn buttons.

**Description:** Aluminum turn button; used to attach storm window panels to storm doors.

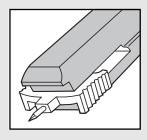
#### **Window Grid Retainers**

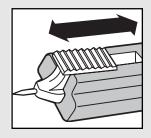
Contents: 6 retainers.

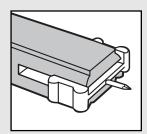
Part #	Fits Grille Bar Width
PL-7976	3/8"
PL-7977	5/8"
PL-7981	7/8"
PL-7978	5/8"
PL-7979	1/2"
PL-7982	1"
PL-7980	7/8"
PL-7983	
PL-7988	
PL-7989	

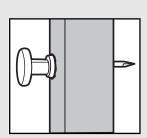
**Description: Clear plastic** grid retainer with 1/4" **steel** pin projection; used to secure decorative window grid in place, some retainers include retainer sleeves.

#### All grid retainers are available in bulk quantities.









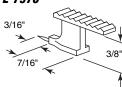
## PL-7984

## **Window Grid Retainer**

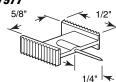
Contents: 6 retainers.

 $\begin{tabular}{ll} \textbf{Description: Clear plastic} grid retainer with \textbf{plastic} pin; used to secure decorative window grids in place. \end{tabular}$ 

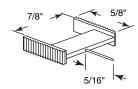
PL-7976



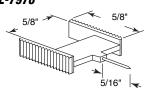


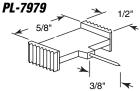


PL-7981

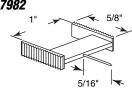


PL-7978



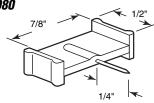


PL-7982

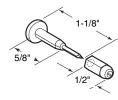


## PL-7983

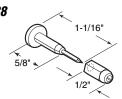
PL-7980



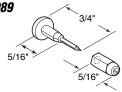




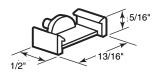
## PL-7988



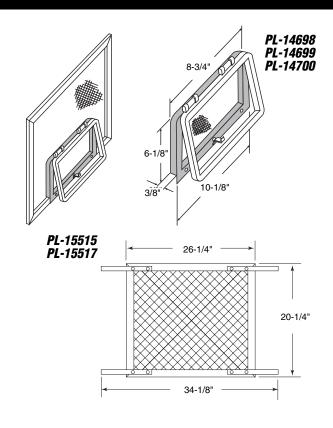
PL-7989

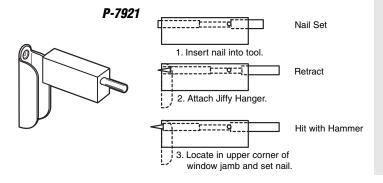


#### PL-7984









PL-14698 (Gray) PL-14699 (Bronze) PL-14700 (White)

# **Plastic Wickets**

**Contents:** 1 wicket; 60" coil of spline; 1 set of installation screws.

**Description:** Allows access to awning or casement window operators thru an inside window screen; install to existing window screen with minimum width of 12".

**PL-15515** (Gray) **PL-15517** (White)

# **Plastic Screen/Storm Door Grilles**

Contents: 1 grille; 1 set of installation screws.

**Description: Molded plastic** grille fits most swinging door applications; helps prevent screen or glass damage; easy to install

#### P-7921

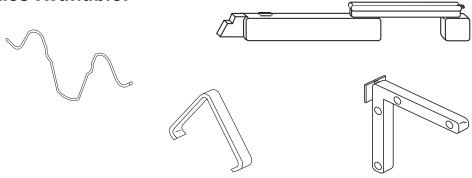
#### **Nail Set**

Contents: 1 nail set.

**Description: Cadium plated steel;** makes installation of top hangers for 7/16" window screen a real snap. Driver retracts to hold nail; nail set housing slips into channel of top hanger; locate hanger to upper corner of wood window frame, then tap driver with hammer to secure hanger.

**Note:** For installing PL-7760, PL-7761, PL-7845, PL-7846, PL-7847 & PL-7849.

# Also Available:



Call customer service for our complete

"Make-to-Fit" Screen Components and Accessories Catalog (ZZ-75).

